Peace of mind while you travel Area **Toilet Information**

lizaka Onsen



Open Every Day

20 Paruse lizaka

9:00~21:30

21 Nakano Fudoson

⑧8:30~17:00 *Open All Year

22 Jurokunuma Park

*Open All Yea

10:00~17:00

12/29~1/3

24 Nishida Memorial Museum

*Closed: Mondays

89:00~21:00 *Closed: 12/28~1/4

*Closed: Irregular Holidays

法 💼 🚣 🔽 🖆 Pš.

Access •5 min from the Fukushima-lizaka IC on the Tohoku Expressway 25 min from Fukushima Station on the lizaka Line

The ancient hot spring waters are said to have been discovered around 3000 BCE. The area was visited by famed Japanese poet Matsuo Basho. There are 9



Tsuchiyu Onsen

Access



·20 min from the Fukushima-Nishi IC on the Tohoku Expressway 45 min by bus from Fukushima Station

This historical onsen area was discovered in the valley around 580. The area is known as a producer of kokeshi dolls, and you can see many kokeshi around town.

3 Pasenaka Misse	
10:00~25:00 *Open All Year	È 📩 🚣 🗲 🚣 Pè
34 Fukushima Terrsa	
9:00~22:00 *Closed: 12/29~1/3	& i 4 6 1 1 1 1 1
35 NCV Fukushima Arena (Fukushima City Gymnasium)	and Martial Arts Hall)
9:00~21:00 *Closed: 12/28~1/4	έ . . ▲ ⊆ Λ = Ρξ
36 Fukushima City Hall	
8:30~18:00 *Closed: Saturdays, Sundays, and Public Holidays, 12/28~1	Kostomate (2F West)
37 Chayanuma Park	
Open Every Day *Closed: December 29~ End of February	i. i. 🚣 🖕 🚣 Pis
38 Bentenyama Park	
§9:00~16:30 *Closed: Early December~ Early March ★E	ast Exit, Central (2 Toilet Facilities)
39 Senganmori Park	
9:00~17:00 *Closed: Mondays	i i 🚣 🗲 🚣 Pi
40 Doaidate Park	

ا 🔄 🚽 🖾 🧴



+ 📩



🖆 Pš. 💼 🕏

上 🚣 Pš. ᡝ

Accessible Travel





D Azuma Orchard





ė. 👌 🚣 🖕 🍋 Pš	Image Strain	★2 Toilets (North, South)
	Fukushima Toyota Crown A (National Sports Festival Mer	Arena morial Gymnasium)
84 🐴 🚽 🖾 🖨 🔊	⑧9:00~21:00 *Open All Year	<u>i</u> i <u>i</u> <u>i</u> <u>i</u> <u>i</u> <u>i</u> <u>i</u>
ext to Sabakoyu>	27 Fukushima Station (West E	xit〉
Ken's and Women's Toilets	5:00~0:10 *Open All Year	ė. 📩 🚣 🖕 🏝 Pė
	28 AOZ (Aouze) Active Senior	s Center
is 📩 🚣 🖌 🍋 Pis	9:00~21:00 *Open All Year	ė. 📩 🚣 🖕 🏝 Pès
	29 East Building	
ė. 📩 🚣 🖕 📤 🥵	8:00~20:00 *Open All Year	& A A C A Pb
	30 S-PAL Fukushima	
الله 🖕 🖌 📩 الله	⑧10:00~20:00 *Closed: 1/1	 ★Nursing Room (2F)

23 Yumebutai (Tsuchiyu Onsen Tourism Community Center) 31 Fukushima Station Public Toilets Open Every Day 🚴 📩 🚣 🔽 🚰 Pès ★Fitting Board

32 With Motomachi 🛓 📩 🚣 🖕 🍋 Pš 9:00~21:00 *Closed: Public Holidavs 12/29~1/3 ★Wheelchair Accessible Toilets (1F. 3F)

🔥 💼 🚣 🖵 🚰 Pè

Men's and Women's Toilets

Usage Guide

Availability Hours

Toilet

Access 30 min from the Fukushima-Nishi IC or Fukushima-lizaka IC on the Tohoku Expressway 45 min by bus from Fukushima Station

Electronic Bidet

Wheelchair Accessible Parking

A feature of this onsen is the medicinal properties of the milky-white sulfurous spring waters. Soak in spring water direct from the source. It is a popular tourist spot

Takayu Onsen

Wheelchair Accessible Toilet

Costomate

Liversal Seat



The Fukushima Barrier-Free Tour Center is located in the Fukushima City Tourist Information Center at the JR Fukushima Station West Exit (2F).

The Center is located in Fukushima City and provides wheelchair, accessibility, and toilet information about accomodation and tourist desitinations in Fukushima Prefecture.

We can provide individual travel information for unique individual so that you can enjoy your stay in Fukushima.

All inquiries welcome♪

Come and Visit Fukushima!

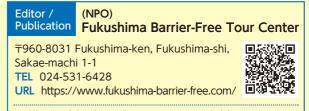
Wheelchair Rental Information [Wheelchairs] 2

[Rental Hours] 9:00~17:30 [Rental Fees] Less than 2 Hours ··· Fre 1 Day ... 500 yen



2 Days / 1 Night … 1000 yen Note: Additional days ... 500 yen / day

Note: Wheelchair numbers are limited, please make reservations in advance.



Additional facility information is available at the above QR code or homepage.

Co-operative Organizations / Fukushima Prefecture Architect Association, Fukushima City Branch Women's Association The published information is current as of March 2020




The most popular tourist spot for seeing flowers in Fukushima City.



A Hanamiyama Walking Trail Parking







F Azuma Sports Park Main Parking Area





6:00~21:00

G Azuma Gymnasium

●9:00~21:00 *Closed: Tuesdays, 12/29~1/3

H Toho Minna no Stadium (Azuma Athletics Stadium) 9:00~21:00 *Closed: Tuesdays, 12/29~1/3 🛃 🔂 🖾 🕼 🥵 9:00~21:00

Azuma Baseball Stadium

●9:00~21:00 *Closed: Tuesdays, 12/29~1/3

Explore Jododaira Wetlands

This orchard is located on the Fruit Line which is home to many tourist orchards. You can buy fruit or enjoy fruit picking.



*Open every day during fruit picking season (Early June~Late November)





that allows wheelchair access.

🕹 🖆 Pis

🕑 9:00~16:00

🚴 📩 🚣 🖕 📤 Pès

This mountain is a

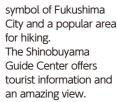
B Jododaira Rest House



C Jododaira Parking Public Toilet

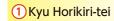






E Shinobuyama Park (Taishido Toilet) Č 🖬 🚣

★Other Toilets (No.1 & No.2 Observation) Decks, Gassan Parking) 9:00~16:30







♦ 9:00~21:00 *Open All Year



🖌 🚰 Pis 9:30~17:00 *Closed: Mondays, The day following a public holidays, $12/28{\sim}1/4$

Ġ

Fukushima City



